


Change Management Principles to Make Hard Changes Simpler.

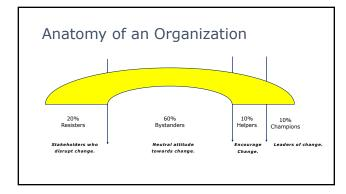


Key Take-Aways

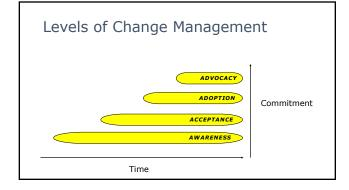
- Change is really, really hard.
- But, there are ways to simplify the process.
- Effective change management takes time, commitment, trust and respect.
- Change, when done well, can be transformational!


Change is really, really hard!

- Some of our greatest unhappiness in life comes from "pushing" against inevitable change.
- There are many unknowns that come with change, and that's scary.
- People have different "adaptability thresholds" and too much change can overwhelm our ability to cope.
- Poorly executed change can have a detrimental impact to the staff, department, and organization.









8-Step Change Management Plan

- 8 Steps to Transforming Your Organization
- 1 Establish a Sense of Urgency
- Form a Guiding Coalition 2
- 3 Create a Vision
- Communicate the Vision 4 Empower Others to Act
- 5 6
- Create Short-Term Wins 7
- Consolidate Improvements to Create More Change 8
- Anchor Change in the Culture

Step 1: Create A Sense of Urgency

- What are the opportunities gained through this needed change?
- Are there crises or problems to be avoided through the change?
- Is the status quo more dangerous that entering the unknown?



 Pitfalls to Avoid:

 1. Status quo is too comfortable.

 2. Your urgency isn't compelling enough.

 3. Your leaders aren't on board with the change.



Step 2: Form Guiding Coalition

• Assemble a group with enough power to lead the change. • Develop a shared assessment of the problems and

- opportunities.
- The team must be respectful and trust one another.
- · Team consists of members throughout the organization, not just the top.

Pitfalls to Avoid: 1. The "leader of the change" isn't directly impacted by the outcomes of the change, or does not "buy-in" to the change. 2. Inability to communicate or work as a team.



Step 3: Create a Vision

- · Vision must be clear and easy to communicate • Must be able to state in 5 minutes or less.
- Create FAT strategies: Focused, Attainable, Tangible
- "Inspire the change" using Principles for Inspiring Change.

- Pitfalls to Avoid: 1. Lack of direction due to confused or conflicted goals, or poorly defined vision.
- 2. Too many plans, directives, or programs, but no clear path
- towards anything. Inability to articulate a concise vision.



Step 3. Create a Vision

Principles for Inspiring Change

- 1. Change what needs
- 7. Simplify your message changing, not what's easy 8. Let your actions speak
- 2. Re-recruit your best people 9. Celebrate success
- 3. "Forget" for success
- 10. Respect the growing process
- 4. It all starts with belief
- 5. Focus on strengths
- 6. Removed barriers
- 11. Measure results 12. Reinforce, reinforce,
- reinforce

Step 4: Communicate Your Vision

- Use all forms of communication • in-person, Town Hall meetings, email
- Have the "Guiding Coalition" model the way.
- Help people understand the "*why*" of a change and
- "what's in it for them".
- Capture the minds and the hearts of your audience.

Pitfalls to Avoid:

- Cynicism among staff with ineffective communication or leaders who do not "walk the talk".
- Loss of credibility and confidence in the message.

Step 5: Empower Others to Act on the Vision

- Encourage creativity and the development of new ideas. • Remove obstacles to change:
- Systems and processes, organizational structure, people
- Encourage risk-taking around the vision.

Pitfalls to Avoid:

- Avoiding or ignoring obstacles will undermine the entire change management process.
- 2. Loss of credibility and confidence in the message.



Step 6: Plan and Create Short-Term Wins

- Actively look for incremental positive outcomes.
- Build momentum by rewarding desired changes: Create clear short-term goals
- Short-term wins help keep the urgency level up.
- Celebrate small wins!

 Pitfalls to Avoid:

 1. Loss of momentum, "forgetting" the vision

 2. Staff losing faith, becoming a "Resistor"



Step 7: Build On Short-Term Wins, Create more Change

- Leverage previous successes to initiate new changes.
- Use the built up momentum to combat "tradition," "old school thinking," and the "resistors" trying to take over. • Take on larger, longer, and more complex challenges.

 Pitfalls to Avoid:

 1. Declaring "victory" too soon, halted progress.

 2. Take-over by "resistors" and reversion to the old way of doing things.

Step 8: Anchor the Change in the Culture

- Change sticks when it becomes "the way we do things around here."
- New changes and behaviors are rooted in social norms and shared values.
- Visibly and directly connect the change to results and point it out to staff (they may not see the connection on their own).



8-Step Change Management Plan

8 Steps to Transforming Your Organization

- 1 Establish a Sense of Urgency
- 2 Form a Guiding Coalition
- 3 Create a Vision
- 4 Communicate the Vision
- 5 Empower Others to Act 6 Create Short-Term Wins
- Consolidate Improvements to Create More Change
- 8 Anchor Change in the Culture

Problem to Solve ...

- Parvovirus is a deadly disease to puppies
- Positive Test Result = Euthanasia
- Difficult and too resource-intensive to treat in shelter
- Difficult to contain the disease in a shelter
- Risk to other puppies in the shelter
- Treating Parvo in-house = LIVES SAVED



Treating Parvovirus In-house?

- Total Buy-in From Everyone: Started with a simple question • What if ...
- Open minds / mild discomfort:
 - Try something new, outside comfort level Okay to not get it right the first or second time
 - What would we need to make it happen?



Treating Parvovirus In-house?

- 1. Established a Sense of Urgency Parvo puppies dying in our shelter Mission: To Save and Enhance Lives Mild parvo was a TR category
- 2. Formed a Powerful Guiding Coalition Blessing from the Leadership TeamRest of Operations was on-board
- 3. Created a Vision
 - Save and enhance the lives of parvo puppies



Treating Parvovirus In-house?

4. Communicate Vision

- Talked about the "what it" in doctors meetings
- Allowed the opportunity to ask questions
- What if we treated parvo in-house?
 What would that look like?
 - · What would we need to do? Additional resources?
 - Where would we treat it?How would we treat it?
- Who would treat it.Explored every angle pro / con to treating parvo



Treating Parvovirus In-house?

5. Empower Action

- Total team effort Doctors answered the "What if" questions. :
- Developed isolation, biosecurity, and treatment protocols
- Criteria set for what could be treated or not
- 6. Create Short Term Wins

 - Celebrated "graduation" from parvo isolation
 Mild bragging about successful treatment
 Used marketing to create social media awareness
 Highlights in newsletters



Treating Parvovirus In-house?

- 7. Create More Change
 - As we got better with treatment, changed the criteria to include "more risky" cases
 Began transferring parvo cases from other shelters

8. Anchor in Culture Regular part of shelter operations now

- "I'm so glad we're treating parvo now."
- We should create standing orders for parvo pups.
- *** Success of this process has opened up the ability to introduce and implement other changes. ***






Key Take-Aways

- Change is really, really hard.
- But, there are ways to simplify the process.
- Effective change management takes time, commitment, trust and respect.
- Change, when done well, can be transformational!

References

- Anderson, M. & Feltenstein, T. (2015). *Change is Good You Go First: 21 Ways to Inspire Change*. Naperville, IL: Simple truths, an imprint of Sourcebooks, Inc.
- Kotter, J.P. (2007). Leading change: why transformation efforts fail. Harvard Business Review, 85(1), 96-103.
- Kotter, J.P. (2012). *Leading Change*. Boston, MA: Harvard Business Review Press.





Cristie Kamiya, DVM, MBA cristie.Kamiya@hssv.org